Educating for the 21st Century

Data Report on the New York Performance Standards Consortium



A practitioner-developed & student-focused performance assessment system



317 East 67th Street New York, New York 10065 917-821-8592 www.performanceassessment.org

Educating for the 21st Century

Data Report on the New York Performance Standards Consortium

i	Foreword
1	New York Performance Standards Consortium Time and Space to Innovate
2	Multiple Outcomes of NY Performance Standards Consortium Graduation Rates and College Readiness
3	ELLs and Students with Special Needs Chart 1: Comparison of Consortium and NYC Public High School Data
4	Predictive Validity and College Persistence Chart 2: Persistence in College: 2 nd Year, Comparison Between Consortium, National and NYS Rates, Class of 2008
5	Chart 3: Consortium CUNY Persistence: 2 nd Year, Class of 2008 Minority Male College Data Chart 4: Minority Male College Acceptance Rates, 2011
6	Suspension Data Chart 5: Suspension Rates Teacher Turnover Data Chart 6: Teacher Turnover Rates
7	Citations of Consortium Success (selected)
9	The Tasks Literature Task
10	Math Task Social Studies Task
11	Science Task Supplementary Tasks The Arts Arts Criticism Internships Foreign Language
10	Rubrics

Credits: Photographs by Roy Reid, Design by Li Wah Lai



Foreword

s I read "Educating for the 21st Century: Data Report on the New York Performance Standards .Consortium," I thought so this is what accountability should look like: a model of complex accountability. I admit I am profoundly suspect of prevailing claims of education progress measured only by test scores, but I am equally hungry for a deep accountability framework that speaks ethically and honestly about the challenges and accomplishments of schools.

From this report we learn about the Performance Standards Consortium, a network of public small schools serving a range of students, with diverse needs and gifts. Without being selective, these schools beat the odds in New York City and the nation in rates for student graduation, college going and college persistence for working class and poor youth. Designed with intentionality toward intellectual inquiry and performance, the schools challenge both high achieving students and those students who are most educationally vulnerable – English language learners, students receiving special education services, minority males. An astonishing counter-story to what we read in the newspapers about public schools.

With this volume, the Consortium presents two gifts to readers. First, we encounter a rich menu of accountability indicators much more revealing, ethical, provocative and useful than simple counts of standardized test scores. Second, at a time when I fear the public can no longer imagine what good public education looks like, for all children, where teachers stay and students engage, the Consortium has widened the public educational imagination for the schools our children deserve.

This is the investment our nation needs.

Michelle Fine Distinguished Professor of Psychology and Urban Education, The Graduate Center, City University of New York

t a time when schools in New York City are struggling to find ways to increase college readiness and insure that graduating students actually have the skills to succeed in college, the results achieved by schools within the New York Performance Standards Consortium are not just noteworthy, they are remarkable. On almost every measure of need and disadvantage these schools are serving a more challenging population of students, yet they are finding ways to meet their learning needs by focusing on the types of skills that are too often ignored: critical thinking, problem solving, research and expository writing, public speaking, independent initiative.

These schools are showing us what might be possible if we broadened our view of assessment to include a focus on evidence that students are receiving a broad range of academic and social



skills. They show us that truly innovative educational environments support great teaching and produce committed teachers, and that it's possible to encourage students to take responsibility for learning without relying upon pressure, threats and fear.

Pedro A. Noguera,
Peter L. Agnew Professor of Education
Steinhardt School of Culture, Education and Development
NewYork University

What this slim volume teaches us is that strong professional communities create powerful schools. Although "Educating for the 21st Century: Data Report on the New York Performance Standards Consortium" focuses on the startling results of the Consortium member public school students—their successful rates of graduation and college attendance and persistence—what caught my attention is the astonishing rate of *teacher* retention. That is a telling bit of datum—it means that in these schools, with their teacher-designed and revised assessment system, teachers finally have the professional respect, autonomy, and responsibility to make their schools work for their students. And the results speak to their success.

Teachers thrive in such an environment. They aren't there for a two-year stint and then go on to "real" careers. They stay, and learn, and grow even better at what they do. Students can only benefit from the thoughtful collaboration and collegiality of caring and intelligent teachers. This report testifies to that, and it's something that those who have the power to implement education policy need to pay close attention to.

Deborah W. Meier Senior Scholor Steinhardt School of Education New York University



New York Performance Standards Consortium

he New York Performance Standards Consortium (Consortium) has developed a proven practitionerdeveloped, student-focused performance assessment system for its 28 member schools in New York City and State. Its validity was confirmed by the NY State Education Department and the NY Board of Regents in 1995 and reaffirmed in 2008 when additional schools were added. The main components of the system are:

- Practitioner-designed and student-focused assessment tasks
- External evaluators for written and oral student work
- Moderation studies to establish reliability
- Extensive professional development
- Predictive validity based on graduates' college success

Additional components include an emphasis on:

- Inquiry-based teaching and learning
- Discussion-based classrooms

Years before the Common Core State Standards were promulgated, Consortium schools had developed a culture focused on deeper learning skills. Freed of the pressures to "teach to the test," Consortium teachers developed a multi-layered, student-focused curriculum, in addition to and beyond the assessment tasks. Not only assessment but instruction, too, reflects the values of the Common Core: open-ended questioning; intensive reading, writing, and discussion; student input; and



assignments extended over longer periods of time than the more conventional standardized approach to assessment and instruction.

Time and Space to Innovate

The Consortium has been able to thrive in New York because the state provided it with time and a "safe space" to innovate, develop, and refine its system. Over the past dozen years, while we have witnessed the serious shortcomings of large-scale assessment systems imposed on teachers and classrooms "from above," the Consortium system—teacher-designed and flourishing at the school and local levels—has nurtured a committed cadre of practitioners who believe in the system and have devoted years of work to grow it and refine it.

The Consortium includes a range of schools, from transfer schools (or "second-chance" schools) to schools in the International Network to Title One schools and schools with both the urban poor and the urban middle class. All types of schools and students have benefitted, including schools with large populations of students with IEPs, who have successfully earned diplomas. Recently, the organization Advocates for Children, in their proposal for "multiple pathways to a diploma" in NY State, has supported expanding the NY Performance Standards Consortium so that more students with special needs would have access to other options for demonstrating college and career readiness.

Multiple Outcomes of NY Performance Standards Consortium

The Consortium approach produces far better outcomes when compared with state and national data. While standardized assessments limit targeted outcomes to grades on standardized exams, the Consortium broadens the definition of outcomes by looking at:

- Graduation Rates and College Readiness
- ► ELLs and Special Needs
- ► Predictive Validity and College Persistence
- ► Minority Male College Data
- Suspension Data
- Teacher Turnover Data

Graduation Rates and College Readiness

The results for Consortium graduates have been far-reaching and positive. The Consortium graduation rate exceeds that of the overall NYC public schools (see Chart 1). And a study conducted by Dr. Martha Foote ("Keeping Accountability Systems Accountable," *Phi Beta Kappan*, January 2007) shows that the Consortium has "a proven record of producing graduates who go on to successful undergraduate careers." Eighty-five percent of Consortium graduates attended colleges rated competitive or better according to Barron's *Profiles of American Colleges* and persisted in college at rates higher than the national average. All this was accomplished despite the fact that the Consortium schools' pool of students include more students living at the poverty level, a higher percentage of Latinos and English Language learners, and a higher percentage of students with lower English and math skills than the overall NYC public high school population (see Chart 1).



ELLs and Students with Special Needs

An ongoing study of ELL students in the ten established NYC International Network schools found that the three International schools within the Consortium scored better on their ELA Regents exams than those students in International schools that are not in the Consortium.

Also, the Consortium has developed a list of accommodations to meet the needs of students with IEPs so that they can benefit from the PBA system even though it poses a greater academic challenge than the standardized exams. As a result, the graduation rate of Consortium special ed students exceeds that of special ed students in the general NYC public school population (see Chart 1).

Chart 1: Comparison of Consortium and NYC Public High School Data

	Consortium	NYC High Schools
% Black & Hispanic	71.95%	71.87%
% ELLs	12.7%	12.3%
% Students w/ special needs	14.3%	13.0%
% Students in poverty*	64.2%	63.6%
Average 8th grade proficiency (out of 4.50)	2.71	2.76
4-Year Graduation Rate (based on 2 or more years of enrollment)	68.6%	59.0%
5-Year Graduation Rate (based on 2 or more years of enrollment)	76.0%	66.1%
Dropout Rate	5.3%	11.8%
Black Graduation Rate	60.8%	53.9%
Hispanic Graduation Rate	64.9%	51.8%
Asian Graduation Rate	87.6%	76.8%
White Graduation Rate	77.9%	73.9%
ELL Graduation Rate	69.5%	39.7%
Students w/ special needs Graduation Rate	50.0%	24.7%

^{*} Defined as qualifying for free or reduced lunch

Statistics found and derived from: NYCDOE (2009): 2008-09 Progress Report Measures for high schools; NYCDOE (2010): 2008-2009 Progress Report Measures for schools for transfer students; NYCDOE (February 2010): School register data, found at each school's NYCDOE website; NYSED (April 2010): NYStart Accountability and Overview Reports for each school; NYSED (2010): Public School Total Cohort Graduation Rate and Enrollment Outcome Summary - 2008-09 School Year All Students; NYCDOE (March 2010): New York City Graduation Rates Class of 2009 (2005 Cohort).



Predictive Validity and College Persistence

The performance-based assessment tasks (PBATs), which have become the basis of the Consortium's assessment work, reflect the complexity of learning that Conley refers to in his seminal work on college readiness ("Toward a More Comprehensive Conception of College Readiness," 2007): analyzing conflicting phenomena, supporting arguments with evidence, solving complex problems that have no obvious answer, and thinking deeply about what is being taught. These are the specific skills that Tony Wagner has argued are needed to prepare students for the 21st century ("Rigor Redefined," 2008).

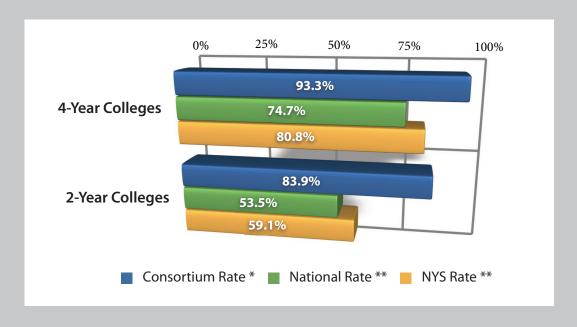
National Student Clearinghouse data confirm that the Consortium schools are preparing students to succeed post-graduation. A recent report on the Consortium's graduating class of 2008 documents results:

markable,
particu

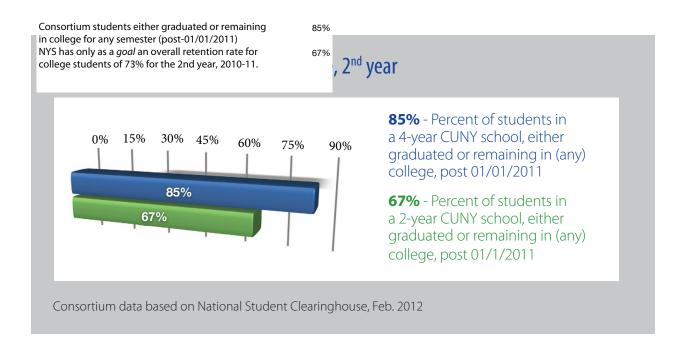
Type of College Consortium Rate * National Rate ** NYS Rate **
4-Year Colleges 93.30% 74.70% 80.80%

Chart 2: Persistence in College: 2nd Year 53.50% 59.10%

Comparison Between Consortium, National and NYS Rates, Class of 2008

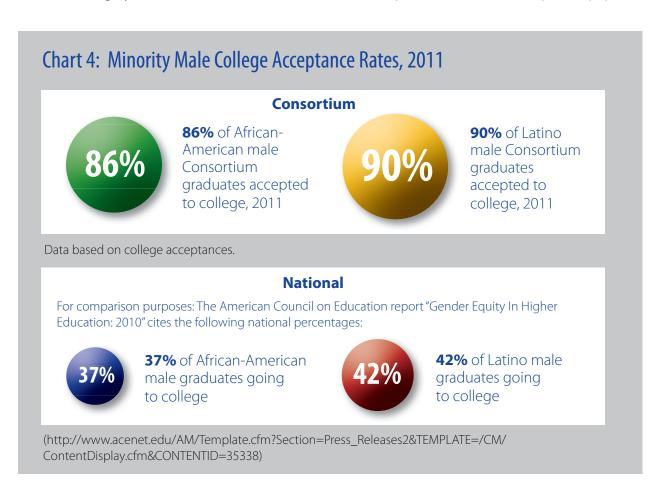


^{*} National Student Clearinghouse, Jan. 2012 **Data obtained from http://www.higheredinfo.org.



Minority Male College Data

In this category, too, the Consortium rates show much more positive results than comparable populations.



Susj

Schools Group Suspension Rate

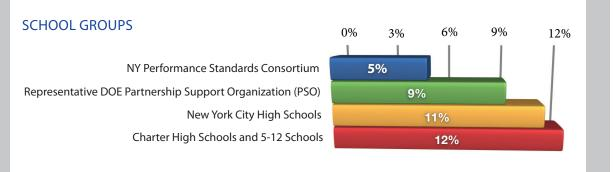
The C NY Performance Standards Consortium 5%

Representative DOE Partnership Support 9%

Organization (PSO)

Chart 5: NSWSPERISIUM Rate Is

Charter High Schools and 5-12 Schools 12%



11%

Data were compiled from the 2009-2010 NYSED individual state report cards for schools in each grouping. New York City schools' suspension rate is based on NYC DoE data reported for 2010-11.

Teacher Turnover Rate for Teachers with less than 5

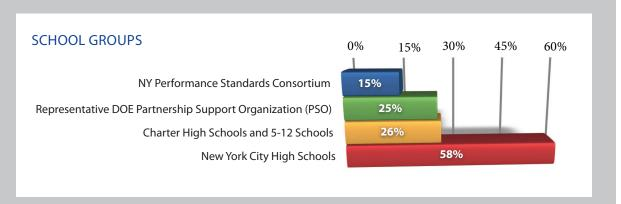
years' experience

The C NY Performance Standards Consortium 15% ublic schools.

Representative DOE Partnership Support 25%

Organization (PSO)

Chart 6: Teacher Turnover Rates chools 26% for teachers with Fessign Syears' experience



Data were compiled from the 2009-2010 NYSED individual state report cards for schools in each grouping. New York City high schools' teacher turnover rate is found in The Research Alliance for New York City School report *The Middle School Teacher Turnover Project: A Descriptive Analysis of Teacher Turnover in New York City's Middle Schools* (February 2011).



Citations of Consortium Success (selected)

American Educational Research Association (2011, April). Authentic Pedagogy: Examining Intellectual Challenge in a National Sample of Social Studies Classrooms. **Best Paper Award.** Researchers in a multi-state study of social studies classrooms found high levels of authentic intellectual work only in the Consortium schools, crediting the Consortium's variance from the state tests for teachers' ability to delve deeply with students.

Foote, M. (2007). Keeping accountability systems accountable. Phi Delta Kappan, 88(5), 359-363. Dr. Foote's study indicates that despite serving a more disadvantaged student population than NYC high schools in general, Consortium schools have much higher graduation rates, plus their students do well in college and persist at a rate better than the national average.

Foote, M. (2012). Freedom from high-stakes testing: A formula for small school success. In <u>Critical small schools</u> (Charlotte, NC: Information Age Publishing). Dr. Foote discusses how Consortium schools, freed from state testing mandates, prepare their students for college by teaching them how to write papers, develop and defend theses, construct arguments, and do oral presentations.

Mathews, Jay. (2011). Give us your ideal schools. Washington Post, 08/29/2011. Columnist Jay Mathews highlights the Consortium schools for their success in graduating urban students at high rates and preparing them for the academic rigors of college.

Regents Exam Review Panel (2002, October). Critique of Global and American History Regents Exams. New York: New York Performance Standards Consortium. Retrieved on 5/3/10 from http://performanceassessment.org/consequences/ccritiques.html. Historians compare the Global and American History Regents exams with the Consortium's history assessments and conclude that, unlike the Regents tests, the Consortium's assessments foster the interpretive and critical thinking necessary for college-level history courses.

Regents Exam Review Panel (2002, November). Critique of Living Environment Regents Exams. New York: New York Performance Standards Consortium. Retrieved on 5/3/10 from http://performanceassessment.org/consequences/ccritiques.html. Scientists compare the Living Environment Regents exams with the Consortium's science assessments and conclude that, unlike the Regents tests, the Consortium's assessments demand that students employ the scientific method and use basic underlying scientific habits of mind necessary for college-level science courses.

Schmoker, M. (2009). Schools must collect data that serve a 21st century agenda: A consortium of New York schools show how. Educational Leadership, 66(4), 70-74.

The author discusses how Consortium schools, unconstrained by state standardized testing mandates, use data to support instruction for such complex learning as critical thinking and problem solving.

Tashlik, P. (2010). Changing the national conversation on assessment. Phi Delta Kappan, 91(6), 55-59. The author shows how Consortium schools use qualitative data to make substantive decisions about students.

Teacher to Teacher Publications (New York: Teachers College Press). A series of books and DVDs published by the Consortium, providing a valuable and practical resource for the classroom teacher.

Back to the books: Creating a literacy culture in your school (2010)

Inquiry in action: Teaching Columbus (2006)

Inquiry teaching in the sciences (2004)

Looking for an argument? (2004)

Serving the community: Guidelines for setting up a service program (2006)

Talk, talk, talk: Discussion-based classrooms (2004)
Teaching American history: An inquiry approach (2004)

United Federation of Teachers Task Force on High Stakes Testing (2007, April). Report of the UFT Task Force on High Stakes Testing. New York: United Federation of Teachers. Retrieved 5/6/10 from http://www.uft.org/news/issues/reports/taskforce/index.

html. The task force, concluding that high-stakes testing policies are harming teaching and learning, singles out the Consortium's assessment system as an alternative model for improving instruction and developing strong learners.

Wagner, T. (2008). The global achievement gap: Why even our best schools don't teach the new survival skills our children need – and what we can do about it (New York: Basic Books). The author, a Harvard education professor, cites the Consortium for its outstanding assessment and accountability systems that ensure students learn the skills they need to survive in the 21st century.

Wolk, R. (2010). Education: The case for making it personal. Educational Leadership, 67(7), 16-21. The author discusses the inquiry-based learning and performance assessment at a Consortium school, concluding that they foster the complex skills needed to develop life-long learners.



The Tasks

Performance-based Assessment Tasks (PBATs): Multiple ways to express learning

All Consortium schools require students to complete academic tasks to demonstrate college and career readiness and to qualify for graduation. Topics emerge from class readings and discussion. In some classes, the tasks are crafted by the teacher and in other instances by the student. Thus, each semester different questions may be developed. All graduation level tasks are evaluated using the Consortium rubrics.

Literature Task

The student will write a well-developed literary analysis, using a text of appropriate complexity and showing connections between the text and other substantial issues, such as a larger issue or theme, another work of literature, the historical or biographical context, a filmed version of the text, or noted works of relevant criticism.

The paper is organized around a compelling argument and thesis, uses relevant evidence and quotations that support the argument, and provides meaningful interpretation of texts. In addition to demonstrating accepted conventions for writing, the paper also has evidence of a student's voice and style.

Each student also presents orally, either defending the paper or by demonstrating ability to adapt skills to a new text, which the student has read independently.

External evaluators assess both written and oral work using the Consortium rubric.

Sample Literature PBATs:

- ▶ Who is an American? Does the American dream change depending upon the identity of the dreamer? What qualifies as a triumph or a failure? Who emerges heroic and who allows the pursuit of the dream to turn him villainous? Use two of the novels we've read this semester to explore these questions.
- In his essay, "An Image of Africa: Racism in Conrad's Heart of Darkness," Chinua Achebe argues that Conrad is a "bloody racist." Based on the ideas made explicit in his essay and those implicit in Conrad's novel, do you agree or disagree with Achebe's argument? Is the real monster in *Heart of Darkness* Conrad himself? Or did Achebe misconstrue Conrad's intentions, which were to expose the evils of colonialism?
- ► The conflict between moral law and state law in Antigone and A View From the Bridge
- ► The role of gender in the tragedies of Othello and <u>Antiaone</u>



Math Task

The math PBAT is built around problem solving and applications of higher levels of mathematics.

The student is expected to use sound mathematical procedures accurately when solving problems; justify all mathematical statements efficiently and accurately; and create appropriate models, inherent to the task, that represent the problem accurately and elegantly.

Communication is an important aspect of the mathematical task. Students are expected to use mathematical terminology and notation, communicate clearly the process and solution used, and make predictions. Students will also discuss how mathematical concepts interconnect, build on each other, and apply to real-world situations.

External evaluators assess both written and oral work using the Consortium rubric.

Sample Math PBATs:

- ► Texas Tech -vs- Oklahoma: A comparative statistical analysis that exhibits how data can be manipulated to convey a variety of messages.
- ► Plinko: Students design their own Plinko board, then use Pascal's Theory to compare their empirical data against expected outcome data.
- ► How can matrices be used to solve multivariable mathematical situations?
- ► How can the properties of parabolas be employed in producing solar energy?
- What equations can be used for parabolic solar panels?

Social Studies Task

The social studies task requires students to develop a text-based research and analytical paper in history or the social sciences. The paper consists of an argument organized around an idea, thesis or question and is supported by accurate and persuasive evidence from both primary and secondary sources. Alternative points of view are presented, explained, and analyzed. In addition to demonstrating accepted conventions of standard English, the paper is also expected to show evidence of a student's voice and writing style.

External evaluators assess both written and oral work using the Consortium rubric.

Sample Social Studies PBATs:

- ► Why did Lincoln support abolition? Did his views change over time, and why?
- ► Looking Abroad—France and the headscarf ban in public schools.
- ► How has France defined national identity in comparison with the U.S.? What conflicts have arisen when different cultures meet? How is multiculturalism defined or restricted? Discuss what can be learned from this case study about our own society.
- ► Why did the United States lose the Vietnam War? Consider the role of the American media, the anti-war movement, and the Pentagon Papers.
- ► The Stimulus Package: Is this the decline of the American Dream? An in-depth investigation of one aspect of the Recovery Act of 2009, including funding sources, allocations, and arguments for and against the legislation.
- ▶ What are the connections between population trends and immigration laws? Analyzing U.S. Census statistics for race, language, income, education, and other basic demographic indicators, nationally and for NYC.



Science Task

The science task is an extended science project or original experiment that grows out of research studied in class. Students contextualize and develop the hypothesis, develop the design for carrying out their research, and collect data consistent with the problem. Necessary charts, tables, and graphs are generated to facilitate analysis of the data and interpretation of the results. Finally, the students suggest revisions for the experimental plan and questions for future research.

External evaluators assess both written and oral work using the Consortium rubric.

Sample Science PBATs:

- ► How do particle size and density influence the erosion of beach sand? What are the alternatives to beach replenishment?
- ► Mitochondrial DNA Project: Student researches origin of modern humans, exploring both the Multi-Regional and Out of Africa theories, creates hypothesis, then analyzes own mitochondrial DNA sequences to determine if the data support the hypothesis.
- ► Which digestive system is the most effective: A comparison of fetal pig, human, and cow digestive systems.

Supplementary Tasks

In addition to the four required academic tasks, schools may choose to include supplementary tasks. Below are a few of the tasks that individual schools have chosen to include among their curricular and graduation requirements.

The Arts

Extensive work in one of the arts and public presentation of accomplishments. Includes visual arts, music, playwriting, theater, ceramics, poetry, fiction writing. Visiting artists provide critiques and feedback.

Arts Criticism

Using the resources available in the city, students visit galleries and museums, choose an artist to study in-depth, develop and conduct interviews of those active in the arts. and present to students and others.

Internships

In-depth internship over a significant amount of time at an organization—private or public or with an individual practitioner in an area of concern and interest to the student. Followed by a presentation to students and others.

Foreign Language

Students learn a language other than English and develop comfort and fluency in the language.

Rubrics

Rubrics provide the basis on which to review the quality of student work across four performance tasks: the analytic essay, social studies research paper, science experiment and applied mathematics.

New York Performance Standards Consortium Student Performance Assessment: Literary Analysis				
Circle One: Teacher Extern	al Evaluator (Print name)			
Overall Evaluation01/10/10	Signature		Date_	
Performance Indicators	Outstanding	Good	Competent	Needs Revision
Thesis and organization	Efficiently organizes paper around a clear, compelling argument Develops argument thoughtfully and persuasively Uses relevant, convincing evidence and quotations that thoroughly support argument	Has a clear argument Effectively organized and developed coherently around central argument Uses relevant evidence & quotations that support central argument	Has a central idea Mostly organized around a central idea, but may lose focus at times Uses relevant evidence and quotations to support central idea	Lacks a central idea Unfocused organization Little, irrelevant, or no evidence used
Analysis	Provides deep insight and creates meaningful interpretation of texts Elaborates on central argument and meaning of supporting evidence; answers question, So what? Considers author's language, craft, and/or choice of genre Analysis drives discussion of literary elements when relevant	Creates meaningful interpretation of texts Explores central argument and meaning of supporting evidence; answers question, So what? Analysis drives discussion of literary elements when relevant	Provides basic interpretation of texts Develops central idea and explains choice of evidence and quotations	Summarizes or uses faulty analysis Little or no interpretation of texts Little or no use of evidence or quotations
Style and voice	Evidence of ambition, passion for subject, or deep curiosity Writer willing to take risks Displays intellectual engagement Creative, clear, and appropriate use of language and word choice	Evidence of a mind at work Evidence of interest in topic Clear and appropriate use of language and word choice	Communicates ideas clearly Shows some awareness of appropriate language and word choice	Relies on conversational language Little or no evidence of formal or appropriate use of language and word choice
Connections	Makes insightful connection between text and something outside the text: • Another work of literature or • Historical context or • Biographical context or • Larger issue or theme of importance (must be supported with relevant evidence) or • Film version of text, or • Substantial criticism	Makes appropriate connection between text and something outside the text: Another work of literature or Historical context or Biographical context or Larger issue or theme of importance (must be supported with relevant evidence) or Film version of text, or Substantial criticism	Establishes a connection between text and something outside the text: Another work of iliterature or Historical context or Biographical context or Larger issue or theme of importance (must be supported with relevant evidence) or Film version of text, or Substantial criticism	Inappropriate or no connection made between the text and something outside the text
Conventions (for writing assignment only)	Mechanical and grammatical errors are rare or non-existent; follows accepted conventions of quotations and citations; uses transitions effectively	Few mechanical or grammatical errors; follows accepted conventions of quotations and citations; makes some use of transitions	Some mechanical or grammatical errors but communication is not impaired; demonstrates knowledge of accepted conventions of quotations	Communication is impaired by errors; little or no use of conventions or quotation and citations; shows little awareness of appropriate use of transitions
Presentation (for oral component only)	Communicates ideas clearly in appropriate, sophisticated, and original way to audience; able to respond to questions and expand on ideas; presents complex, accurate, substantive ideas and information clearly	Communicates clearly in appropriate and original way to audience; able to respond to questions and expand somewhat on ideas; presents accurate, substantive ideas and information clearly	Communicates clearly in appropriate way to audience; able to respond accurately to questions; presents some substantive ideas and information accurately	Neither clear nor appropriate presentation to audience; cannot respond well to questions; does not present accurate or substantive ideas or information

New York Performance Standards Consortium	
Student	
Performance Assessment: Mathematics	Circle one: Written Oral
Project Title (e.g., Mathematical Modeling, The Can Project)	
Project Topic (e.g., Linear programming, volume-surface area optimization)	
Teacher or External Evaluator (circle one)	Date
Overall evaluation Signature	

Performance Indicators	Outstanding	Good	Competent	Needs Improvement
Problem Solving	Selects appropriate and efficient strategies to solve non-routine problems. Executes conceptually sound mathematical procedures accurately.	Selects appropriate and efficient strategies to solve non-routine problems. Executes conceptually sound mathematical procedures with minor computational errors.	Selects appropriate, but inefficient, strategies, and executes conceptually sound mathematical procedures with minor computational errors. or Selects appropriate and efficient strategies but executes mathematical procedures with minor conceptual and computational errors.	Selects an inappropriate strategy. or Makes major conceptual errors or procedural errors.
Reasoning and Proof	Justifies all mathematical statements in an efficient and accurate manner, and draws valid conclusions. Constructs, uses, and tests one or more generalizations, and makes predictions.	Justifies most mathematical statements accurately, and draws valid conclusions. Constructs a generalization and uses it to make predictions.	Justifies some of the mathematical statements accurately, and draws valid conclusions.	Does not justify mathematical statements accurately, and does not draw valid conclusions.
Communication	Always uses mathematical terminology and notation appropriately. Eloquently communicates process and solution. Writing is sophisticated and interesting to read.	Mostly uses mathematical terminology and notation appropriately. Clearly communicates process and solution.	Limited use of appropriate mathematical language and notation. Explains process and solution with limited clarity.	Little or no use of mathematical language and notation. Little or no coherent explanation of process and solution.
Connections	Discusses, in depth, how mathematical concepts interconnect and build on each other. Thoroughly applies concepts to real-world situations.	Discusses how math concepts interconnect and build on each other. Applies concepts to real-world situations	Discusses superficially how math concepts interconnect and build on each other. Attempts to apply concepts to real-world situations.	Does not discuss the interconnection between concepts. Does not attempt to apply concepts to real-world situations.
Representation	Creates appropriate models, inherent to the task, that represent the problem accurately and elegantly.	Creates appropriate models, inherent to the task, that represent the problem accurately.	Creates appropriate models, inherent to the task, that represent the problem with minor errors.	Does not create appropriate models, inherent to the task.

New York Performance Standards Consortium Student					
Extended Science Project or Original Experiment Title of Experiment					
Circle one: Teacher or	External Evaluator			Date	
Circle one: Holistic ev	aluation	Si	gnature		
03/11					
Performance Indicator	Outstanding	Good	Competent	Needs Revision	
Contextualize	Background research has been thoroughly conducted using at least two original sources. Sources are all appropriately cited. The significance of the problem is clearly stated. The hypotheses/theses are grounded in the background research.	Background research has been thoroughly conducted. Sources are appropriately cited. The significance of the problem is stated. The hypotheses/theses are relevant to the background research.	Background research is included in the introduction. Sources are cited. The significance of the problem is stated. The hypotheses/theses are clearly stated.	Background research is not included in the introduction. Sources are not cited. The significance of the problem is not stated. The hypotheses/theses are not stated.	
Critique Experimental Design	Identifies, describes and controls all relevant variables. Thoughtfully evaluates the procedure and/or set up Clearly describes bias in the design	Identifies, describes and controls most relevant variables. Evaluates the procedure and/or set up Clearly describes bias in the design	Identifies, describes and controls some relevant variables. Evaluates the procedure and/or set up Attempts to describe bias in the design	Does not identify, describe or control any variables. Does not evaluate the procedure and/or set up Does not attempt to describe bias in the design	
Collect, Organize and Present Data	Collects data in a reliable and valid manner. Presents relevant data that is consistent with the problem. Generates appropriate tables, charts and graphs with data and makes appropriate calculations. Conducts thorough mathematical analysis of the data.	Collects data in a reliable and valid manner. Presents relevant data that is consistent with the problem. Generates appropriate tables, charts and graphs with data and/or makes appropriate calculations. Conducts mathematical analysis of the data.	Collects data in a reliable and valid manner. Presents data that is consistent with the problem. Generates tables, charts and graphs with data. Conducts analysis of the data.	Collects data in a non-reliable and/or invalid manner. Does not present data or presents data that is not relevant to the problem. Does not generate tables, charts and graphs. Does not analyze the data.	
Analyze and Interpret Results	Draws thoughtful conclusions that are supported by the data. Relates conclusions to original question. Thoroughly describes sources of error and their effects on the data.	Draws conclusions that are supported by the data. Relates conclusions to original question. Describes several sources of error and their effects on the data.	Draws conclusions that are partially supported by the data. Attempts to relate conclusions to original question. Describes sources of error and attempts to describe their effects on the data.	Draws no conclusions or draws conclusions that are not supported by the data. Does not attempt to relate conclusions to original question Does not describe sources of error or does not attempt to describe their effects on the data.	

Performance Indicator	Outstanding	Good	Competent	Needs Revision
Revise Original Design	Proposes effective and relevant revisions for the experimental plan to lessen the effects of bias and sources of error. Poses thoughtful and relevant questions for future research.	Proposes relevant revisions for the experimental plan to lessen the effects of bias and sources of error. Poses relevant questions for future research.	Proposes revisions for the experimental plan to lessen the effects of bias and sources of error. Poses questions for future research.	Does not propose revisions for the experimental plan. Does not pose questions for future research.
Defense (for oral component only)	Thoroughly answers questions relevant to the experiment and related topics.	Adequately answers questions relevant to the experiment and related topics.	Adequately answers questions relevant to the experiment.	Does not adequately answer questions relevant to the experiment.



New York Performance St	andards Consortium	Student		_		
Social Studies Research Paper Title of Research						
Circle one: Teacher or Ex	ternal Evaluator	D	ate			
Circle one: Written or Or	al					
Overall holistic evaluation	nSig	gnature				
03/11						
Performance Indicators	Outstanding		Competent	Needs Revision		
Viewpoint: Thesis/Claim	Has sharply defined, compelling organizing idea, thesis or question. Clear introduction presents thesis in a highly engaging, compelling manner. Coherent, complex, sophisticated argument supports organizing idea/thesis.	Has clearly defined organizing idea, thesis or question. Clear introduction presents thesis in an engaging manner. Coherent, sometimes complex arguments support organizing idea/thesis.	Organizing thesis, idea or question is comprehensible but not especially clear. Introduction presents thesis in a mostly comprehensible manner. Coherent but rarely complex or sophisticated arguments support organizing idea/thesis.	Introduction and the thesis it contains are not clear. Arguments lack coherence and/or clarity.		
Evidence and Sources	Supporting arguments include specific, relevant, accurate and verifiable, and highly persuasive evidence, drawn from both primary and secondary sources. Uses quotations and paraphrasing appropriately to sustain an argument.	 Supporting arguments include 	Evidence for supporting arguments is accurate and verifiable, mostly specific and relevant, and generally persuasive. Use of quotations and paraphrasing is mostly evident.	Supporting arguments may include inaccurate evidence and lack clear, persuasive, or relevant evidence. Quotations and paraphrasing do not effectively support arguments.		
Analysis and Persuasion	Argument draws on, explains, and critiques evidence from alternative points of view. Clearly, thoughtfully, and thoroughly explains and analyzes the connection between all evidence and argument being made.	Argument draws on evidence from alternative points of view. Mostly clear and thoughtful explanation or analysis of how the evidence presented supports each argument. Counter-evidence may be introduced.	integrated. Some explanation of how the evidence presented supports each argument, but the explanations are not always clear and thorough.	arguments is either missing or poorly integrated. No explanation or analysis of how or why the evidence supports each argument.		
Effective Organization	Each argument clearly flows in support of an overall structure. Consistent, effective transitions develop ideas and arguments logically& build to a compelling, persuasive conclusion. Distinct conclusion synthesizes arguments that support idea/general thesis.	supports an overall structure.	Most arguments presented clearly support the overall structure. Transitions are sometimes abrupt but the arguments and conclusion mostly connect. Conclusion represents major arguments and connects them to thesis; some synthesis.	Arguments presented are not clearly or supportively connected to the overall structure. Transitions between arguments are largely unclear. Conclusion is either vague or unclear and poorly connected to the paper's major arguments.		

Performance Indicators	Outstanding	Good	Competent	Needs Revision
Understanding of Implications and Context	Arguments, ideas, and voice reflect a highly informed awareness of the larger historical, political, or cultural context surrounding questions addressed in the paper. Broader implications of the central arguments are presented and thoroughly explored.	Arguments, ideas, and voice reflect a somewhat informed awareness of the larger historical, political, or cultural context surrounding questions addressed in the paper. Some broader implication of the central argument is presented and explored.	Arguments, ideas, and voice reflect a very general, somewhat less informed awareness of the larger historical, political, or cultural context surrounding questions addressed in the paper The broader implications of the central argument are alluded to but not necessarily explored.	
Strong, Engaged Student Voice	Confident, highly fluid writing style; lively, engaging, articulate language. Paper has distinct, individual voice that serves to develop and further the argument throughout.	engaging, mostly articulate language. Paper has an individual voice that manifests itself at important points in the text.	Engaged but somewhat tentative or basic writing style.	Awkward, wooden, or confusing writing style: stude voice is buried at best.
Conventions (for writing task only)	Grammar and punctuation nearly flawless. Appropriate and consistent documentation of accessible sources (complete, well- organized bibliography and citations).	Grammar and punctuation mostly correct. Appropriate and consistent documentation of accessible sources (complete, well- organized bibliography and citations).	Grammar and punctuation sometimes flawed, but not in a manner that undermines the clarity of the paper's ideas. Accessible, complete but somewhat imprecise bibliography and citations.	Consistently defective grammar and punctuation. Inappropriate and/or mistake documentation of sources (poorly organized, incomplet bibliography and citations).
Presentation (for oral component only)	Communicates clear understanding of the paper's ideas and arguments in an appropriate, consistently sophisticated way that demonstrates ownership of work. Presentation and response to questions reflect the coherence and depth of the paper. Answers questions accurately, thoughtfully, and effectively, developing new ideas when they are appropriate. Presents relevant evidence that may not have appeared in the paper.	Communicates clear understanding of the paper's ideas and arguments in an appropriate, sometimes sophisticated way that demonstrates ownership of work. Presentation and response to questions reflect the coherence and depth of the paper. Answers questions accurately, thoughtfully, and effectively, developing new ideas when they are appropriate.	Communicates a mostly clear and basic understanding of the paper's ideas and arguments in an appropriate, thoughtful though not necessarily sophisticated manner. Presentation and response to questions may not fully reflect the coherence and depth of the paper, but they are nevertheless clear and thoughtful. Answers to questions are mostly accurate, thoughtful, and effective.	Fails to communicate a clear and basic understanding of th paper's ideas and arguments an appropriate, thoughtful manner. Presentation and response to questions reflects the incoherence and general weakness of the paper. Answers questions superficially, inappropriately, or incorrectly.



ommentators from all parts of the political spectrum, from Newt Gingrich to President Obama, have identified education as the "civil rights issue of the 21st century." For too many students of color and special needs students, schools have functioned as part of a "schoolto-prison pipeline," funneling students from the education system into the criminal and juvenile justice system. But in the midst of the bad news, comes the New York Performance Standards Consortium report "Educating for the 21st Century." The Consortium illustrates how the education system can prepare all students to achieve their full potential and take their rightful place in society. Serving a population that mirrors the overall New York City high school student population in terms of race, ethnicity, special needs and poverty, high schools in the Consortium significantly outperform other schools. They graduate more students of every race and ethnicity as well as English Language Learners and special needs students at significantly higher rates than those of other city schools, and their graduates persevere once they are in college. And all of this is achieved through the development and implementation of a student assessment system designed to foster innovative and meaningful learning rather than teaching to standardized, high-stakes tests. If only more schools were to follow their example, we would be taking a serious step toward addressing the serious disparities in our education system.

Dennis D. Parker Director Racial Justice Program American Civil Liberties Union

We have long known, and now the data confirm, that the New York Performance Standards Consortium has opened pathways to a high school diploma for English Language Learners and students with disabilities who would not otherwise have graduated. What is most impressive is that these schools have not dumbed-down their curriculum, but given a broad range of students alternative ways to show that they are meeting rigorous standards. And even with those high standards, the Consortium schools' graduation rates are 25 to 30 percentage points higher than the overall city rate. That calls for celebration and protection of a valuable addition to New York's public school options.

Kim Sweet Executive Director Advocates for Children



317 East 67th Street New York, New York 10065 917-821-8592 www.performanceassessment.org